Ginkgo Leaf Pendant

By TrendSetter Kim Leahy

Copyright 2019 © Starman, Inc.& Artist. Not licensed for digital distribution. Promotional use only—no resale of instructions permitted. Version 1.1

FEATURING GINKGO LEAF BEADS

In just three simple steps, create this pretty, dimensional pendant using CzechMates® Diamonds, Matubo™ Ginkgo Leaf Beads, and seed beads and Demi Rounds™ from TOHO®.

ABOUT THE ARTIST: KIM LEAHY

Designer Who Loves Teaching, Playing with Beads, and Sharing Beadweaving Art



I am a seed bead designer and teacher motivated by pretty colors and fun products. My work has been featured in *Bead & Button* magazine, Kalmbach books, and *Beadwork* magazine. I teach at the Bead & Button show and near my home in Bend, Oregon and also sell product at trade shows in Florida and North Carolina under my company name, Esther Beadwork. A lover of all things outside, I am an avid mountain biker and cross-country skier. I have a husband and

two children. Visit www.estherbeadwork.com.

COLORWAYS—Purpler: CzechMates Diamonds Matte - Metallic Goldenrod (398-46-K0173); Matubo Ginkgo Leaf Beads Luster - Metallic Amethyst Chalk (P8399-87-LE03000); Frepoids Rounds 4mm Matte- Metallic Pax (104-K0171); TUHO Rounds 11" Higher-Metallic Frosted Opper Twilight (TR-11-541); TUHO Demi Rounds 11" Higher-Metallic Frosted Opper Twilight (TR-11-541); TUHO Demi Rounds 11" Olympie Bronze (TR-11-24); TUHO Demi Rounds 15" Olympie Bronze (TR-11-24); TUHO Demi Rounds 15" Olympie Bronze (TR-11-542); TUHO Demi Rounds Color Fronts Saturated Metallic Almost Mauve (393-46-G5A02); Matubo Ginkgo Leaf Beads Matte- Metallic Bronze Copper (P839-87-K0175); Frepolish Rounds 4mm Luster- Store Amethyst (1-04-64496); TUHO Rounds 11" Hybrid Color Frends Metallic - Pale Dopper (TR-11-Y800076); TUHO Demi Rounds 11" Metallic Amethyst Gun Metal (TN-11-90); TUHO Rounds 15" Permafinish-Galvarized Matue (TR-15-P7556).

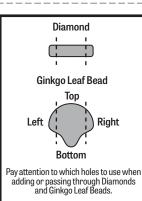
TREND SETTERS



INSTRUCTIONS

- 1. On 2' of thread, add A, D; repeat five more times. Tie a knot against the tail to form a ring, leaving a 5" tail. Pass through the first A added; jump to the open hole of the same A.
- 2. Add E, B-Right/Bottom to Top, F, two D, F; jump to the open hole of the same B. Add E; pass through the open hole of the next A. Repeat from the beginning of this step five more times. Pass through the first E, B, F, D.
- 3. a) Add F; pass through the next D, F. Add E, C, E; pass through the next F, D. Repeat from the beginning of this step five more times. Repeat the entire thread path of this step to make the beadwork dome (not shown). Pass through the first F added in this step. b) Add six F; pass through the last F exited and repeat the thread path twice to reinforce the loop (not shown). Tie off.

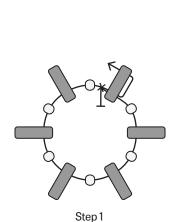
Use a jump ring to attach the loop to the chain (not shown).

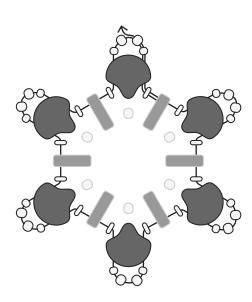


MATERIALS

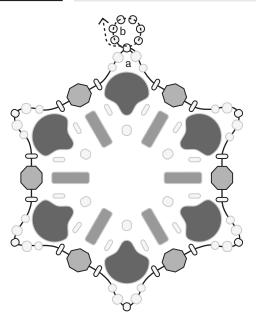
- 6 CzechMates® Diamonds (A)
- 6 Ginkgo Leaf Beads (B)
- 6 Firepolish Rounds, 4mm (C)
- 18 TOHO 11° Rounds (D)
- 24 TOHO 11° Demi Rounds (E)
- 18 TOHO 15° Rounds (F)
- 24 Jump Ring Chain of Choice TOHO One-G Thread

Pendant as instructed measures approx. 1".





Step 2



Step 3